Lectures

8th Semester B. Tech. Mechanical Engineering

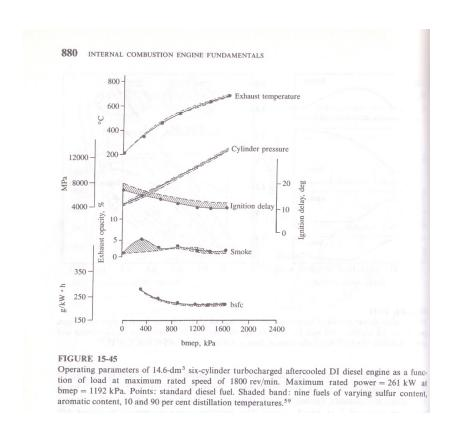
Subject: Internal Combustion Engines

I/C Prof M Marouf Wani

Topic: Characteristic Performance Curves of I C Engines – 28-04-2020

The engine performance based graphical results given below can be understood after reading the explanatory notes for similar graphical results given in the two research papers on I C engines available on the website of NIT Srinagar along with lecture notes for the subject of I C Engines.

(a) Constant Speed and Variable Load Engine Test Results:



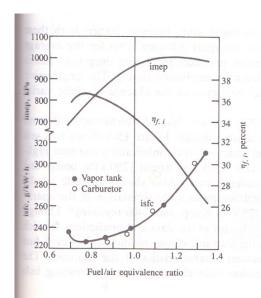
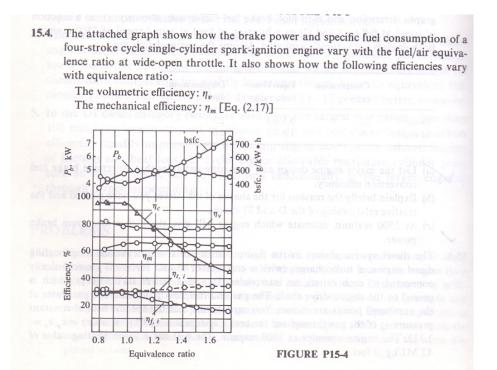


FIGURE 15-4

Effect of the fuel/air equivalence ratio variations on indicated mean effective pressure, specific fuel consumption, and fuel conversion efficiency of six-cylinder spark-ignition engine at wide-open throttle and 1200 rev/min. Data for standard carbureted engine, and engine equipped with vapor tank which extends the lean operating limit, are shown.⁹



(b) Variable Speed and Constant Load Engine Test Results:

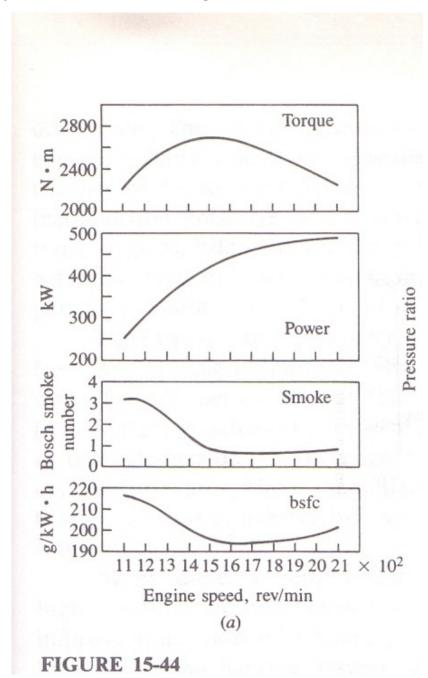


Fig.15-44: Performance Characteristics of medium-speed turbocharged after-cooled DI diesel engine. Torque, Power, Smoke number, and bsfc for V twelve-cylinder version. Bore = 128 mm, stroke = 140 mm, rc = 15.

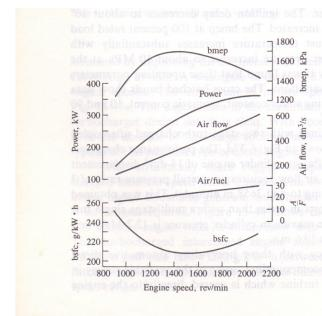
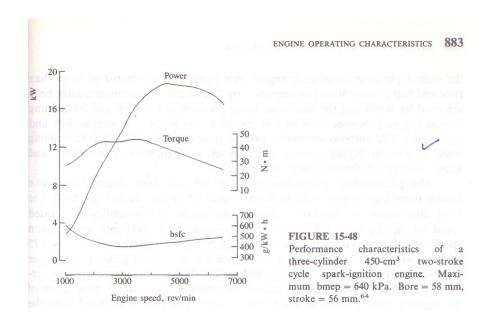



FIGURE 15-46
Operating characteristics of 14-dm³ six-cylinder two-stage turbocharged after-cooled quiescent-chamber DI diesel engine. Maximum bmep = 1.74 MPa.
Boost pressure ratio at rated power = 3.
Bore = 140 mm, stroke = 152 mm.60





Dated: 28-04-2020

In charge Course:

Prof M Marouf Wani Mechanical Engineering Department National Institute of Technology Srinagar, J&K India – 190006

Text Book: Internal Combustion Engine Fundamentals By John B Heywood Published By: McGraw-Hill Book Company